Description

Reconstruction Capital II ("RC2" or the "Fund") is a closed-ended, absolute return driven investment fund, incorporated in the Cayman Islands. The fund invests in Private Equity & Listed Securities in South-East Europe. RC2 was admitted to the AIM market of the London Stock Exchange in December 2005 raising ϵ 24m initially, with two follow-on offerings in May-06 and Dec-07 raising a further ϵ 40m and ϵ 71m net of expenses respectively. New Europe Capital Ltd (London) is the investment manager to RC2. New Europe Capital SRL (Bucharest) and New Europe Capital DOO (Belgrade) are the investment advisers to RC2.

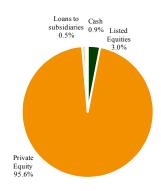


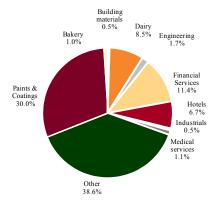
Statistics	RC2 NAV returns							Share price / NAV per share (€)
NAV per share (6)	1.0618		2007	2008	2009	2 0 10	2011	€1.60
Share price (t)	0.7650	Jan	4.70%	-8.27%	-5.65%	1.36%	-0.54%	€1.50 —NAV —Price
Total NAV (€m)	106.2	Feb	6.17%	-1.48%	-1.51%	0.03%	0.24%	e1.40 per share per share
Mk Cap (€m)	76.5	Mar	5.90%	-3.03%	2.39%	2.07%	2.48%	€1.30
# of shares (m)	100.0	Apr	5.05%	-0.26%	-8.40%	15.60%	0.70%	€1.10
NAV return since inception	11.0 1%	May	3.08%	0.93%	-0.26%	-5.42%	0.55%	€1.00
12-month NAV CAGR	1.54%	Jun	5.19%	-4.75%	3.08%	-1.57%		€0.80
NAV annualized Return*	1.95%	Jul	6.93%	2.85%	1.08%	0.53%		60.70
NAV annualized Volatility*	13.86%	Aug	0.22%	-5.55%	0.23%	0.07%		€0.60
Best month (NAV)	15.60%	Sep	-2.50%	-8.34%	1.20%	-0.62%		€0.40
Worst month (NAV)	-10.52%	Oct	-0.69%	-10.52%	-1.79%	0.96%		€0.30
# of months up (NAV)	38	Nov	-4.09%	3.03%	0.46%	-1.15%		005 006 006 007 007 007 007 007 007 007 007
# of months down (NAV)	27	Dec	2.46%	-0.60%	1.08%	-0.06%		Dec/05 Pet/06 Apt/06 Apt/06 Apt/06 Apt/06 Apt/07 Apt/07
*s ince inception		YTD	36.74%	-3 1.43%	-8.38%	11.07%	3.45%	

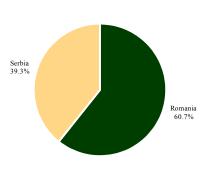
Portfolio Structure by Asset Class

Equity Portfolio Structure by Sector

Portfolio Structure by Geography







Note: EPH investment included under Other

Note: EPH investment included under Serbia

Commentary

RC2 has completed the first of a series of transactions announced in the April Monthly Report which will result in its shareholding in EPH increasing to 53.67%. Accordingly, RC2's shareholding in EPH increased from 42.0% to 44.1% over the month.

New Europe Capital SRL Str. Tudor Arghezi nr.21, et.6 Bucuresti - Sector 2 Tel +40 21 316 7680 bucharest@neweuropecapital.com **Investment Adviser Serbia**